10 Steps to Stop Contamination

Mel Gilles

Education and Outreach Specialist (NCDEACS)

919-707-8127

mel.gilles@ncdenr.gov



Introduction: Welcome!

Why we're here (NCDEACS):

- 10 simple things you can do tomorrow
- To share the tools and resources we have developed at DEACS

About me:

- Ecocycle
 - MRF tours
 - Hauling
 - Commercial Sector
 - MRF-shed group
 - Block leaders
- Thrift Stores
 - ▶ 80% of donations
 - Africa Green Fence
- My mom
 - Culture Change




1. Statewide Guideline Signage



- Competing and confusing messages
- Location, technology, and markets
- What we <u>can</u> agree upon
- Customizable templates
- 4 categories/containers/typical
- Post above every bin & use in brochures and mailers





2. Training & Messaging

Consistent communication across:

- Communities
- ► Employees
- ► Haulers
- ► MRFs
- Local Governments



"What goes where"

- Train the trainers
- Our own staff (drivers!)
- ► MRF tours
- Workplace
- Community events/at the bin
- Recycling training public events



DON'T TANGLE OR CONTAMINATE RECYCLE MORE FOR A GREENER STATE



TALKING POINTS

Quick training guide for recycling experts and educators from MRFs, local governments, haulers, teachers, etc. to replace common negative recycling messaging with positive alternatives.





SAY THIS INSTEAD:

Contamination is a reality, but data and experience prove that we **CAN** reduce it through consistent and sustained education and improvements in sorting technology. The recycling industry didn't develop with standardization in mind; it was a local grassroots effort in individual communities with unique and varied collection and sorting systems, facilities, technology, and support. Education is the way we help encourage best practices and refine the public's sorting skills. Recycling education works!



WHAT NOT TO SAY:

"Don't worry about if you put that item in the recycling. We will sort it out for you. We don't have a hard answer on that item. It constantly changes and is up for debate." WHAT THEY HEAR: What I do doesn't matter.

SAY THIS INSTEAD:

"When in doubt, throw it out **OR** give us a shout!" If you know your no's and your yes's, you really help Jimmy on the line and make his life easier. You are the first sorters — we **NEED** you to make the right choice.



WHAT NOT TO SAY: "Recycling isn't that important." WHAT THEY HEAR: Recycling isn't that important.

SAY THIS INSTEAD:

Recycling is very important. There are soon to be 9 billion people in the world. Our landfills are filling up! We have the opportunity to enhance domestic recycling markets and keep waste out of landfills and out of international waters. It is our responsibility to create jobs in the US and reclaim resources like paper, plastic, metal and glass rather than making products and packaging out of virgin materials and burying those discarded resources in a hole in the ground.





WHAT THEY HEAR: If it has a number on it or the recycling symbol, it is recyclable.

SAY THIS INSTEAD:

Numbers don't matter, what we can process does. Numbers don't matter, what we can process does. When it comes to plastic, recycle by shape: bottles, tubs, jugs and jars are recyclable. **Remember:** Can we process it? Do we have a buyer? Technology and markets determine if something is recyclable. Is the item made out of a material that our machines and people can easily process and does that material have a buyer? If it is small, dirty, or atypical, it isn't recyclable.



WHAT NOT TO SAY: "We aren't making money on our materials." WHAT THEY HEAR: This is a waste of time, energy and money.



SAY THIS INSTEAD:

Markets might be down right now and some materials may not be returning the profits we like, BUT recycling is the right thing to do and Americans **LOVE** to recycle! We have spent decades and dollars supporting recycling infrastructure and educating the public. Now we must stop shipping our recycling overseas and instead help support and grow our domestic markets and local jobs by supplying the clean recyclables they rely on.



WHAT NOT TO SAY: "No one wants these jobs." WHAT THEY HEAR: Then why am I doing this?



SAY THIS INSTEAD:

This is a hard job, so let's take care of our people. North Carolina hosts 16,200 recycling related jobs. We must update our sorting technology and decrease contamination so that the quality of these jobs is improved. Continuation of public programs is so important to keep these jobs and the technologies improving. So is knowing what goes into the recycling bin, and what to throw out!





Simple Messaging

- No bags
- Keep it clean
- No disposables
- Little things
- Wishful recycling
- Personal stories, context, positivity, consistency



3. Standardized and Consistent Bin Set Up

► Twin the bin

- Color code
- Consistent signage
- Stationary





4. OOPS! Tags





Encouraging





Feedback





Silical

6 North Chavis Road Site 252-431-1630 251 N Chavis Road Kittrell, NC 27544

Prewry Site 878 Manson-Drewry Road 252-456-5263 Manson, NC 27553

Brodie Road Site 252-438-4017 900 Brodie Road Henderson, NC 27536

Transfer Station and Yard Waste/Recycling Facility

Mon-Fri: 8 a.m. - 4:30 p.m. 3181 NC 39 Hwy. N. Henderson, NC 27537 Sat: 8 a.m. - 12 p.m. The Transfer Station accepts residential, commercial and industrial waste. The Yard Waste/Recycling Facility accepts the following: tires, yard waste and pesticide containers.

NEWS

Used motor oil and filters, car batteries

and anti-freeze



RECYCLEMORENC.ORG



A GUIDE FOR USING YOUR COUNTY'S SOLID WASTE

AND RECYCLING CONVENIENCE SITES

Your county's contact information here

5. Brochures

- City or County
- Schedule of curbside pick up
- Drop off site locations
- Customizable templates



RECYCLING AT HOME IS EASY!

Designed for residents of (city), this easy reference guide on the city's public services tells how to properly prepare your recyclables and yard waste to ensure efficient curbside collection. Never miss another collection day!

Trash pick-up is every Monday.

Recycling pick-up is every other Monday.

Yard waste is picked up on the second and last Tuesday of each month.

Please be sure to put your trash and recycling containers out the night before collection day.



This brochure was made by the N.C. Division of Environmental Assistance and Customer Service (DEACS). For more information about recycling, call : 1-877-623-6748 or visit: recyclenc.org.







April 2017

SMTWTFS

TWTFS

4 5 6 7 8 9 11 12 13 14 15 16

18 19 20 21 22 23 25 26 27 28 29 30 August 2017 S M T W T F S

5 6 7 8 9 10 11 12 13 14 15 16 17 18 19 20 21 22 23 24 25 26 27 28 29 30 31

October 2017 S M T W T F S 1 2 3 4 5 6

7 8 9 10 11 12 13 14 15 16 17 18 19 20 21 22 23 24 25 26 27

December 2017

SMTWTFS

2 3 4 5 6 7 8

9 10 11 12 13 14 15 16 17 18 19 20 21 22

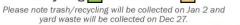
23 24 25 26 27 28 29

1

1 2 3 4

7

1 2



nu	ary	20:	17			Fe	bru	iary	20	17	
т	W	т	F	S	S	м	т	w	т	F	S
2	3	4	5	6					1	2	3
9	10	11	12	13	4	5	6	7	8	9	10
16	17	18	19	20	11	12	13	14	15	16	17
23	24	25	26	27	18	19	20	21	22	23	24
30	31				25	26	27	28			

S	M	т	W	T	F	S
				1	2	3
4	5	6	7	8	9	10
11	12	13	14	15	16	17
18	19	20	21	22	23	24
25	26	27	28	29	30	31

Ja

м

1

7 8

14 15

21 22

28 29

2	3	1	2	3	4	5	6	7
,	10	8	9	10	11	12	13	14
6	17	15	16	17	18	19	20	21
3	24	22	23	24	25	26	27	28
0	31	29	30					
				lun	02	017		

		May 2017							
S	S	F	т	w	т	м	s		
	5	4	3	2	1				
3	12	11	10	9	8	7	6		
10	19	18	17	16	15	14	13		
17	26	25	24	23	22	21	20		
24			31	30	29	28	27		

July 2017						
s	М	т	W	T	F	S
1	2	3	4	5	6	7
8	9	10	11	12	13	14
15	16	17	18	19	20	21
22	23	24	25	26	27	28
29	30	31				

	Sej	otei	nbe	er 2	017				0	cto	ber
s	м	т	W	т	F	S		s	м	т	w
						1	Г		1	2	3
2	3	4	5	6	7	8		7	8	9	10
9	10	11	12	13	14	15		14	15	16	17
L6	17	18	19	20	21	22		21	22	23	24
30	24	25	26	27	28	29		28	29	30	31

November 2017						
5	М	т	W	T	F	S
				1	2	3
4	5	6	7	8	9	10
11	12	13	14	15	16	17
18	19	20	21	22	23	24
25	26	27	28		30	





DON'T TANGLE OR CONTAMINATE! FOR A GREENER STATE



A GUIDE FOR USING YOUR COUNTY'S SOLID WASTE AND RECYCLING CONVENIENCE SITES

Your county's contact information here



DON'T CONTAMINATE OR TANGLE RECYCLE SMART IN THE TRIANGLE

Don't trash recycling - it's expensive! Unwanted materials can ruin a collection of recyclables or shut down the recycling equipment. By following these tips to improve the value of recycling, you help secure the 17,000 recycling jobs currently in North Carolina and decrease our state's environmental costs!



CLEAN, DRY & EMPTY

Foods, liquids, and trash can soil the good stuff. Dispose food waste in your compost or trash bin. Don't recycle contrainers with food and liquid in them.

NO TANGLERS

Electrical cords, hoses, wire hangers, holiday lights or similar stringy items tangle up the recycling equipment.



NO PLASTIC BAGS

Don't bag your recyclables - keep them loose and free! Return clean, dry plastic bags, wraps and packaging to your local retailer or grocery store.

CONTACT YOUR LOCAL PROGRAM FOR MORE ON RECYCLING RIGHT! Chatham County • chathamnc.org/recycle Orange County • orangecountync.gov/recycling

City of Raleigh • raleighnc.gov/recycling Sonoco • sonoco.com Durham County • dconc.gov/recycling

City of Durham • durhamnc.gov/recycling Wake County • wakegov.com/recycling

6. Ads



Example: Customizable Bus Advertisement

Increase recycling's value and decrease environmental costs, by keeping these contaminators

TRASH RECYCLING. IT'S EXPENSIVE!

DON'T



LAST YEAR contamination in recycling cost Triangle communities almost

ONE MILLION DOLLARS

in lost processing time and disposal costs for non-recyclables.



NO PLASTIC BAGS

Plastic bags tangle and bagged recyclables tangle up and shut down processing equipment. Take bags back to the grocery store for recycling.

CLEAN, DRY & EMPTY

Food, liquids and trash CAN ruin the good stuff. drain liquids and don't recycle containers with food left in them.

NO TANGLERS

Cords, hoses and stringy things cause problems with the recycling machines and can lead to costly shutdowns of recycling processing.




7. Direct Mailers

PLASTIC	METAL	GLASS	PAPER
Bottles, tubs, jugs and jars	All Cans	Bottles and jars	All paper, cartons and cardboard
Empty and rinse	Empty and rinse	Empty and rinse	Flatten cardboard
	KEEP THESE OUT	!!	S You
© Ceramic/drinking glasses © © Clothing © © Disposable cups ©	Delectronics O Plastic b. Defection Food/liquids O Scrap medical b. Defection Food boxes O Shredde Defection Food boxes O Shredde Defection Food boxes O Shredde Defection Food boxes O Styrofoa Defection Food boxes O Styrofoa Defection Food boxes O Styrofoa Defection Food boxes O Tanglers	etal/wood d paper	RECYCLABILES



8. Social Media Tool Kit





https://deq.nc.gov/conservation/recycling/general-recycling-information/social-media-toolkit



The N.C. Division of Environmental Assistance and Customer Service (DEACS) has developed a set of community outreach tools – Curbside Recycling Basics – designed to increase recycling and reduce contamination. The social media posts below coordinate with the Curbside Recycling Basics graphics and information materials designed for use by local recycling programs and private recycling collectors.

Together, we can recycle more, better. #RECYCLEMORENC

CONTAMINANT	FACEBOOK TEXT	TWITTER TEXT
<image/> <complex-block><complex-block><complex-block><complex-block><complex-block><complex-block><complex-block><complex-block><complex-block><table-row><table-row><complex-block></complex-block></table-row></table-row></complex-block></complex-block></complex-block></complex-block></complex-block></complex-block></complex-block></complex-block></complex-block>	Help reduce contamination in our recycling stream! Contamination in recycling leads to increased charges, reduction in items being recycled at the Material Recovery Facility (MRF) and contaminated items going directly to the landfill. Your hard work collecting and recycling items will go to waste if the recycling is contaminated. Recycling right is a win-win!	Contamination in recycling leads to increased charges, reduction in items recycled at the Material Recovery Facility (MRF) and contaminated items going directly to the landfill. Your hard work will be wasted if the recycling is contaminated!
KNOW YOUR NO'S KNOW YOUR NO'S BAGGED RECYCLABLES	Keep recyclables loose and free! Bagging recyclables means they will never see the light of day. They will be sorted as waste and go directly to the landfill. Always recycle items loose and free – whether in your curbside cart or at your local recycling convenience center.	Keep recyclables loose and free! Bagged recyclables will be sorted as waste and go directly to the landfill. Always recycle items loose and free – curbside and at the convenience center!
	Plastic bags, films and flexible packaging tangle up the recycling equipment! Take clean, dry plastic bags, film (plastic covering over newly purchased items) and flexible packaging (bubble wrap, air pillows, etc.) back to your local grocery store. For more information and to find recycling locations, visit: <u>www.plasticfilmrecycling.org</u> . That's a WRAP!	Plastic bags, films and packaging tangle up the recycling equipment! Take clean, dry plastic bags and film back to the store. Find a recycling location at: www.plasticfilmrecycling.org.

CONTAMINANT	FACEBOOK TEXT	TWITTER TEXT
KNOW YOUR NO'S KNOW YOUR NO'S CONTRACTOR NO TANGLERS Law the the tractor	Don't get tangled up in recycling the wrong things! Tanglers such as holiday lights, hoses and cords could get wrapped around the recycling equipment. Tanglers not only contaminate the recycling stream, they also damage expensive equipment and cause safety hazards for the processing center employees. Check with your local recycling office to see if they recycle these items separately.	Don't get tangled up in recycling the wrong things! Tanglers such as holiday lights, hoses and cords get wrapped around the equipment. They go in the trash. Tanglers contaminate recycling, damage equipment and are a safety hazard for recycling employees.
	Always properly dispose of hazardous and medical waste – NEVER in your recycling. Call 877-623-6748 for hazardous waste drop-off locations. Medical waste, especially sharps, poses a threat to the health and safety of the people collecting and sorting the recyclables. For more information on how to properly dispose of sharps, visit: www.safeneedledisposal.org.	Hazardous and medical waste are not recyclable! Call 877-623-6748 for hazardous waste drop-off locations. For more information on proper sharps disposal, visit: <u>www.safeneedledisposal.org</u> .
KNOW YOUR NO'S BUILD AND AND AND AND AND AND AND AND AND AN	Cookware, hangers and wires (mixed metals) do not belong in your curbside recycling! Some local governments recycle scrap metals separately. These materials should be placed in their own specific container at the recycling convenience center. Ask your local recycling office about proper recycling of scrap metals.	Cookware, hangers and wires (mixed metals) do not belong in your curbside recycling! Some local governments provide a bin for scrap metals at the recycling convenience center. Ask your local recycling office about how to recycle scrap metals.
KNOW YOUR NO'S AN AND AND AND AND AND AND AND AND AND A	Yuck! Don't let leftovers or food waste ruin your recycling. Food waste contaminates items in the recycling bin. Wipe or scrape out food containers and empty all bottle/cans of liquids before placing them in the recycling bin. Food scraps should be composted or put in the trash.	Yuck! Don't let food waste contaminate your recycling! Wipe out food containers and empty out bottles/cans before placing them in the recycling bin. Compost food scraps or put them in the trash.
	Donate gently used clothing or textiles to a local thrift store or organization. Check with your local recycling office for donation or alternative textile recycling options.	Donate gently used clothing or textiles to a local thrift store or organization. Check with your local recycling office for donation or alternative textile recycling options.



https://recyclingpartnership.org/social-2018/



FOR COMMUNITIES FUNDING PARTNERS INFO HUB ABOUT CONTACT







The Recycling Partnership presents


Grab & Go Recycling Matters Social Media Kit

Posts & Pointers For Your Program Volume 2









That moment when you see recyclables in the trash at



⁶ KNOW YOUR NO'S

DON'T TANGLE OR CONTAMINATE, RECYCLE MORE FOR OUR STATE!





TANGLERS Hoses, cords, holiday lights, etc. tangle up the recycling equipment.

PLASTIC FILM Return clean, dry plastic bags, wraps and packaging to your local retailer.



HAZARDOUS AND MEDICAL WASTE

Call 877-623-6748 for hazardous waste drop-off locations. Call your local public health department for medical disposal information.



FOOD WASTE Dispose of food waste in your compost or trash bin. SCRAP METAL Take mixed metals and wires to your local recycling convenience center.




Donate clothing and textiles to a convenience center or thift store.

MOST IMPORTANTLY, DO NOT BAG YOUR RECYCLABLES!

Bagged recyclables are the number one contaminant and cause of tangling the recycling equipment. Keep your recyclables loose and free!

The N.C. Division of Environmental Assistance and Customer Service (DEACS) is a non-regulatory division of N.C. DEQ offering technical and financial assistance to businesses, manufacturers, local governments, institutions, economic developers and citizens in environmental management. For questions, call: 1-877-623-6748.



9. Additional Materials

- Know Your No's
- Reduce Single Use
- Office guidelines





RECYCLING **IN THE OFFICE**

Be sure to empty out food and drink containers!

Plastic food and beverage tubs, jugs and bottles (Keep lids and caps screwed on.)





Paper towel rolls, paper bags and flattened cardboard



Food boxes and beverage cartons

NOT ACCEPTED Pizza boxes

- Aluminum foil or trays Broken glass Chip/snack bags • Dishes or cookware • Disposable plates or cutlery • Styrofoam Electronics** • Food waste or liquids** Hardcover books Hazardous waste Light bulbs Napkins or paper towels
 - Straws Tanglers (cords, hoses, wires, etc., Trash
 - * Take clean and dry plastic bags and film back to the grocery or retail store to recycle separately. ** Check your floor's breakroom if there are electronic
 - recycling bins or compost caddies.

The N.C. Division of Environmental Assistance and Customer Service (DEACS) is a non-regulatory division of N.C. DEQ DEQ offering technical and financial assistance to businesses, manufacturers, local governments, institutions, economic developers and citizens in environmental management. For questions call 1-877-623-6748.



Food and beverage glass bottles and jars (Put lids and caps in the trash.)



Food and beverage cans

Plastic bags and wrap*

Shredded paper



10. *Believe* that education works & that it's worth it



- Better sorting technology & adjustments at MRFs
- Consistent, sustained education and outreach
- Consequences/collection correction
- Collaboration: message from all angles and through all mediums



"So, what's this going to cost?"

Cost	What we're providing	What you can do for free
1. Printing costs of materials (~\$1 per person in your community, on average)	 Grant money!!! Ready-made PDFs for ads, guideline signage, other educational posters, customizable materials, etc. Development of new outreach tools/materials/displays, etc. 	Social media posts
2. Staff time - dedicate some personnel to execute the strategy	 Assistance for trainings Help with outreach strategy A graphic designer and communications staff member who can help you 	 Train your community to recycle properly (events, MRF tours, etc.) Set up proper bin systems



https://deq.nc.gov/conservation/recycling

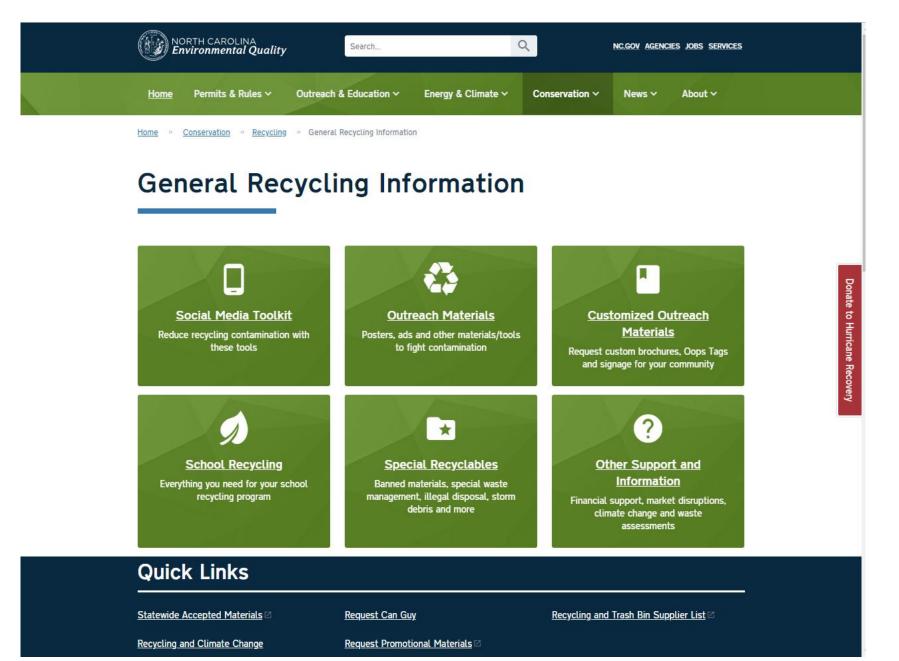
Recycling



NCDEQ Recycling Website



https://deq.nc.gov/conservation/recycling/general-recycling-information



NORTH CAROLINA Department of Environmental Quality https://deq.nc.gov/conservation/recycling/general-recycling-information/outreach-materials

Outreach Materials

Free Outreach Materials

The Division of Environmental Assistance and Customer Service (DEACS) has developed recycling outreach materials. Local governments, recycling haulers and other North Carolina organizations are encouraged to use and share these resources to help educate the public and fight contamination. Visit the <u>Customized Outreach Materials</u> page to view additional materials that the DEACS staff can assist in tailoring to fit your community's recycling program.



General State-wide Accepted Recyclable Materials PDF



Reduce Your Single Use PDF

General Recycling Information

Social Media Toolkit

Outreach Materials

Customized Outreach Materials

School Recycling

Special Recyclables

Other Support and Information



https://deq.nc.gov/conservation/recycling/general-recycling-information/customized-outreach-materials

Customized Outreach Materials

Customized Outreach Materials

The Division of Environmental Assistance and Customer Service (DEACS) has developed a suite of recycling outreach materials. DEACS staff can assist in tailoring outreach materials to fit your community's recycling program or adding local contact information. Contact <u>Mel Gilles</u> at (919) 707-8127 for assistance.

Click on the images below to download.





General Recycling Information

Social Media Toolkit

Outreach Materials

Customized Outreach Materials

School Recycling

Special Recyclables

Other Support and Information



What's Next?

